

Noosa Mining & Exploration Investor Conference 17 – 19 July 2019



Leading the Charge in the Vanadium Industry

Gabanintha Vanadium Project

Advanced High Grade Low Cost Large Scale High Quality Long Life **Development Project**

Important Information



Disclaimer

This presentation has been prepared by Technology Metals Australia Limited ("Company"). It does not purport to contain all the information that a prospective investor may require in connection with any potential investment in the Company. You should not treat the contents of this presentation, or any information provided in connection with it, as financial advice, financial product advice or advice relating to legal, taxation or investment matters.

No representation or warranty (whether express or implied) is made by the Company or any of its officers, advisers, agents or employees as to the accuracy, completeness or reasonableness of the information, statements, opinions or matters (express or implied) arising out of, contained in or derived from this presentation or provided in connection with it, or any omission from this presentation, nor as to the attainability of any estimates, forecasts or projections set out in this presentation.

This presentation is provided expressly on the basis that you will carry out your own independent inquiries into the matters contained in the presentation and make your own independent decisions about the affairs, financial position or prospects of the Company. The Company reserves the right to update, amend or supplement the information at any time in its absolute discretion (without incurring any obligation to do so).

Neither the Company, nor its related bodies corporate, officers, their advisers, agents and employees accept any responsibility or liability to you or to any other person or entity arising out of this presentation including pursuant to the general law (whether for negligence, under statute or otherwise), or under the Australian Securities and Investments Commission Act 2001, Corporations Act 2001, Competition and Consumer Act 2010 or any corresponding provision of any Australian state or territory legislation (or the law of any similar legislation in any other jurisdiction), or similar provision under any applicable law. Any such responsibility or liability is, to the maximum extent permitted by law, expressly disclaimed and excluded.

Nothing in this material should be construed as either an offer to sell or a solicitation of an offer to buy or sell securities. It does not include all available information and should not be used in isolation as a basis to invest in the Company.

Future matters

This presentation contains reference to certain intentions, expectations, future plans, strategy and prospects of the Company.

Those intentions, expectations, future plans, strategy and prospects may or may not be achieved. They are based on certain assumptions, which may not be met or on which views may differ and may be affected by known and unknown risks. The performance and operations of the Company may be influenced by a number of factors, many of which are outside the control of the Company. No representation or warranty, express or implied, is made by the Company, or any of its directors, officers, employees, advisers or agents that any intentions, expectations or plans will be achieved either totally or partially or that any particular rate of return will be achieved.

Given the risks and uncertainties that may cause the Company's actual future results, performance or achievements to be materially different from those expected, planned or intended, recipients should not place undue reliance on these intentions, expectations, future plans, strategy and prospects. The Company does not warrant or represent that the actual results, performance or achievements will be as expected, planned or intended.

Competent Person's Statement

The information in this presentation that relates to Exploration Results are based on information compiled by Mr Ian Prentice. Mr Prentice is Managing Director of the Company and a member of the Australian Institute of Mining and Metallurgy. Mr Prentice has sufficient experience relevant to the styles of mineralisation and types of deposits which are covered in this presentation and to the activity which they are undertaking to qualify as a Competent Person as defined in the 2012 edition of the 'Australasian Code for Reporting of Exploration Results, Mineral Resources and Ore Reserves' ("JORC Code"). Mr Prentice consents to the inclusion in this presentation of the matters based on his information in the form and context in which it appears.

The information in this presentation that relates to Mineral Resource estimates is based on information compiled by Mr Grant Louw. Mr Louw is a Principal Consultant with CSA Global and a Member of the Australian Institute of Geoscientists. Mr Louw has sufficient experience relevant to the styles of mineralisation and types of deposits which are covered in this presentation and to the activity which he is undertaking to qualify as a Competent Person as defined in the 2012 edition of the 'Australasian Code for Reporting of Exploration Results, Mineral Resources and Ore Reserves' ("JORC Code"). Mr Louw consents to the inclusion in this presentation of the matters based on his information in the form and context in which it appears.

The information that relates to Ore Reserves is based on information compiled by Mr Daniel Grosso and reviewed by Mr Karl van Olden, both employees of CSA Global Pty Ltd. Mr van Olden takes overall responsibility for the Report as Competent Person. Mr van Olden is a Fellow of The Australasian Institute of Mining and Metallurgy and has sufficient experience, which is relevant to the style of mineralisation and type of deposit under consideration, and to the activity he is undertaking, to qualify as Competent Person in terms of the JORC (2012 Edition). The Competent Person, Karl van Olden has reviewed the Ore Reserve statement and given permission for the publication of this information in the form and context within which it appears.

The information in this presentation that relates to the Processing and Metallurgy for the Gabanintha Project is based on and fairly represents, information and supporting documentation compiled by Damian Connelly who is a Fellow of The Australasian Institute of Mining and Metallurgy and a full time employee of METS. Damian Connelly has sufficient experience relevant to the style of mineralisation and type of deposit under consideration and to the activity which he is undertaking to qualify as a Competent Person as defined in the 2012 Edition of the 'Australasian Code for Reporting of Exploration Results, Mineral Resources and Ore Reserves' ("**JORC Code**"). Damian Connelly consents to the inclusion in the report of the matters based on his information in the form and context in which it appears.

All currency amounts are in AUD\$ unless stated otherwise.

ASX: TMT, TMTO; FRA: TN6

Vision: To Become a High Purity V₂O₅ Supplier of Choice



GABANINTHA – A GLOBALLY SIGNIFICANT VANADIUM DEPOSIT

- Large high grade resource underpins Project economics
- High purity product supports end-user engagement
- Industry competitive June 18 PFS* delivered lowest quartile operating costs and +13 year LOM

VANADIUM

- A METAL WE CAN'T DO WITHOUT

- Metal of the future ability to provide large scale energy storage solutions (VRBs) underpinned by traditional steel applications
- Structural change in industry resulting in a global deficit

DEFINITIVE FEASIBILITY STUDY ON TRACK FOR DELIVERY MID 2019

- Pilot plant scale test work completed
 - a key component of a robust high quality DFS
- Kiln / roasting test work confirms +85% recovery rates
 work completed by kiln experts FLSmidth
- MOU establishing offtake framework with CNMNC

*Refer TMT ASX announcement dated 21 June 2018 for full details of the pre-feasibility study

GLOBAL PEER

 Largo Resources, Inc. (TSX:LGO CN\$943mn) operating Maracas Menchen Mine, Brazil, 2019 production guidance 10,000t to 11,000t V₂O₅

ADVANCED DEVELOPMENT PROJECT

 among the highest grade, high purity, large-scale, vanadium deposits in the world

С

Corporate Overview

ш	ASX Codes	ΤΜΤ, ΤΜΤΟ
CAPITAL STRUCTURE	Cash as at 30 June 2019*	\$3.26m
	Market Cap (as at 15 July 2019)	\$20.0m
RU	Total Shares on Issue	87.5m
. ST	Unlisted Options (various)**	20.6m
TAI	Listed Options - (\$0.40 – 24/05/20)	14.9m
	 * \$1.84m cash plus \$1.42m undrawn R&D rebate finance facility ** 14.6m \$0.25, 31/12/19 expiry; 2.75m \$0.35 12/01/21 expiry; 3.26m \$0.40, 24/05/20 expiry 1.00 TMT A\$ Share Price 0.75 	40 V2O5 US\$//Ib 30
SHARE PRICE	$\begin{array}{c} 0.50 \\ 0.25 \\ 0.00 \\ 0.$	20 10 10 10 20 10 0 3,05,05,05 0

BOARD AND MANAGEMENT









Michael Fry Non-Executive Chairman Ian PrenticeSonuManagingNon-DirectorCo Set

Sonu Cheema Non-Exec Dir Co Secretary

David English Project Director

SUPPORTED BY INDUSTRY EXPERTS



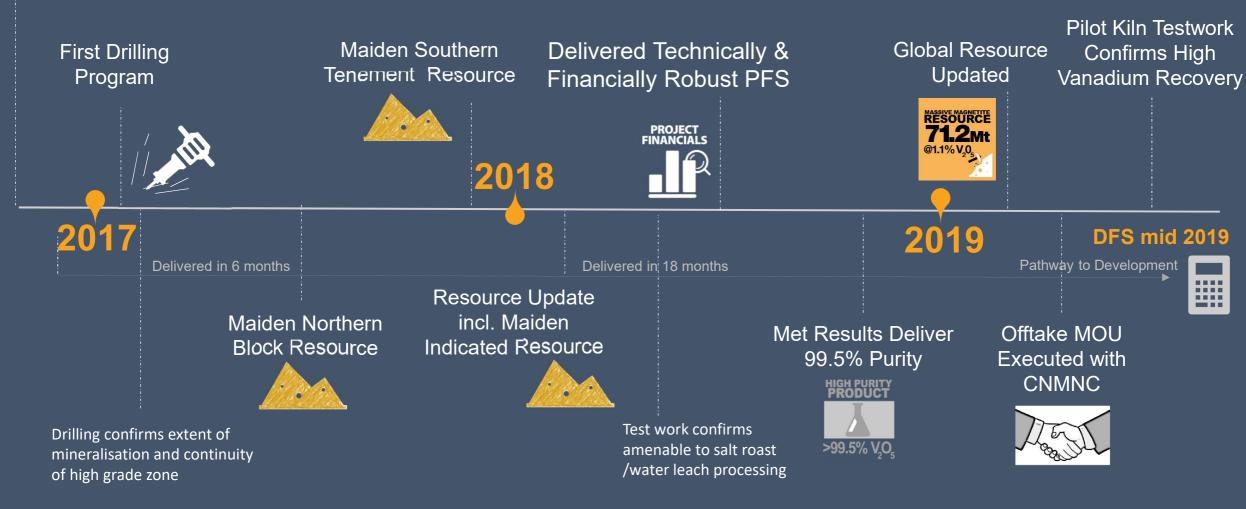
ASX: TMT, TMTO; FRA: TN6

Investor Presentation – Page 4





Completion of IPO & ASX listing



TECHNULUG

VANADIUM The Metal You Need to Know About

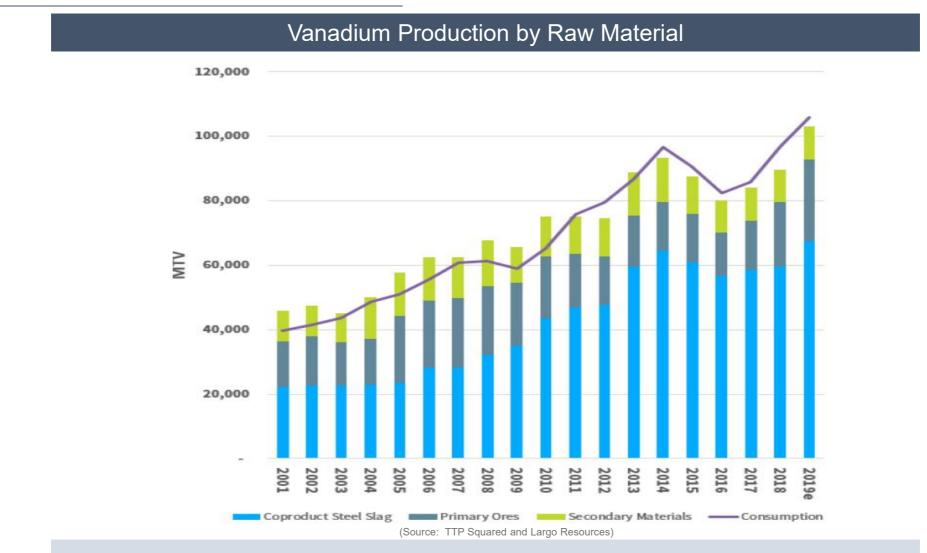
Primary Use of Vanadium





Vanadium Supply Constraints



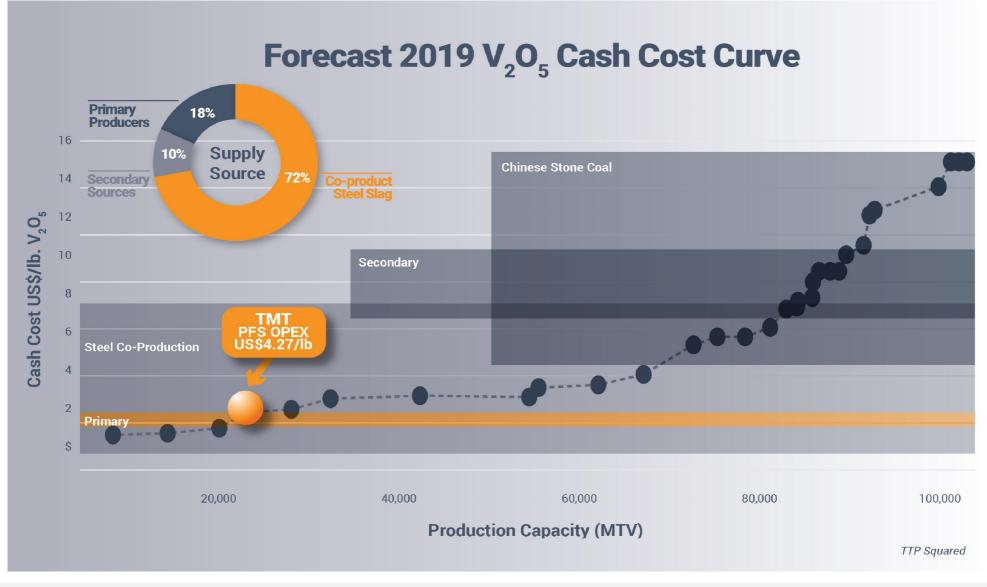


Production from existing sources forecast to reach ~107,600t V metal by 2028

(Source: Roskill, 2019)

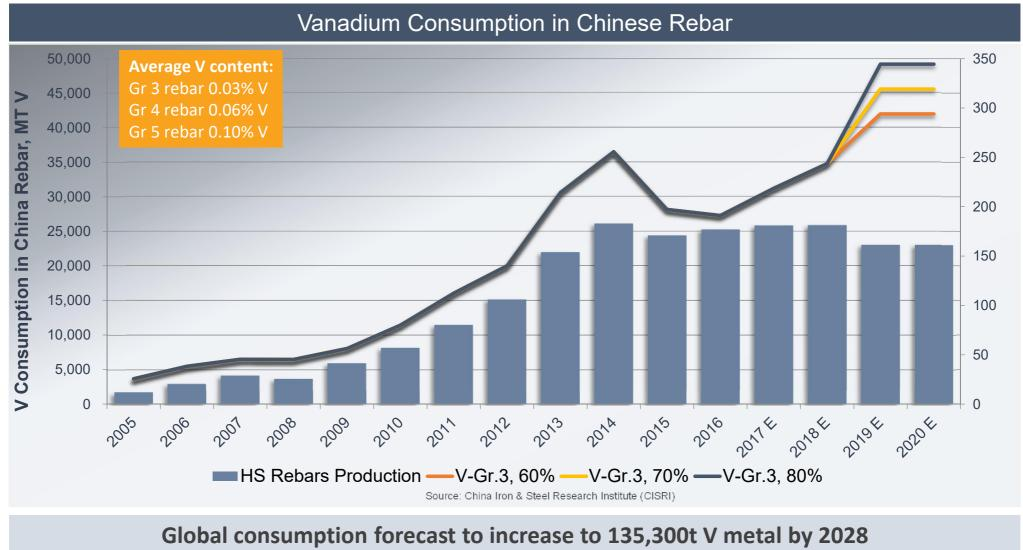
Emerging Tier One Producer





Vanadium Consumption Increasing





(Source: Roskill, 2019).

Emerging Vanadium Market





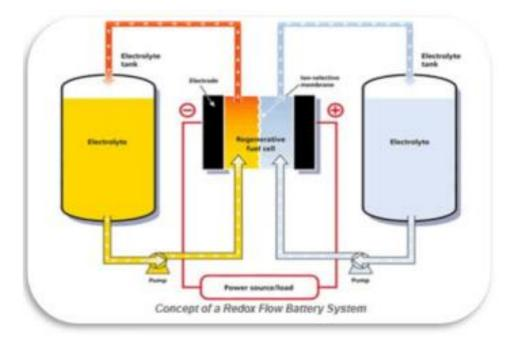
Market Disrupter – VRB's

- Alternative energy production (wind and solar) requires efficient storage solution to maximise value / applications
- Vanadium Redox Batteries (VRB's) have a long lifespan and provide efficient grid level electricity storage and re-supply solution for renewable energy
- VRB's are able to time-shift large amounts of previously generated energy for later use – balancing solar and wind intermittency
- Vanadium ions in different oxidation states used to store energy; battery capacity expandable by adding more storage tanks
- Rongke Power developing a 200MW/ 800MWh battery in Dalian, China, using ~6,960 tonnes V₂O₅



Advantages of VRB's

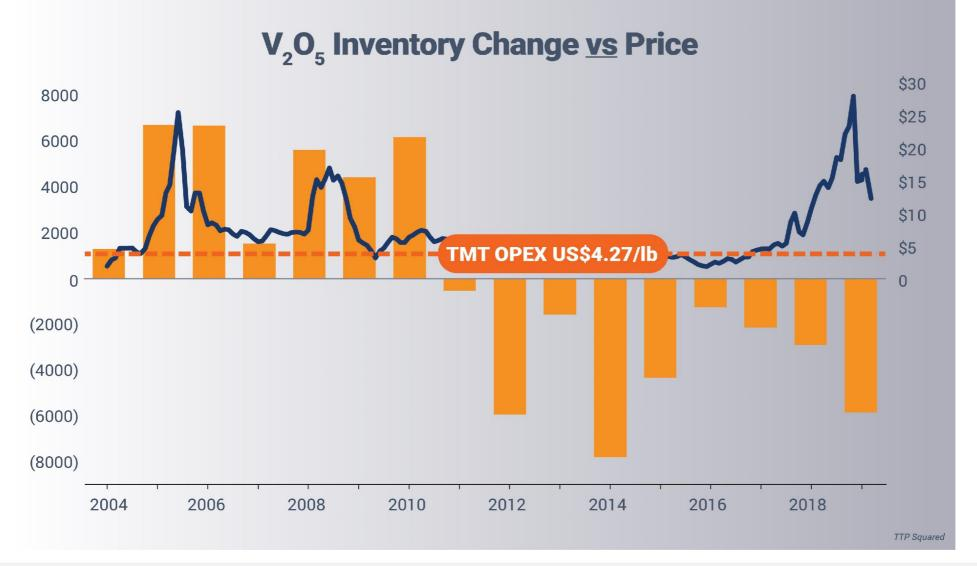
- Lifespan of +20 years with very high cycle life (up to 20,000 cycles) and no capacity loss.
- Rapid recharge and discharge, with very fast response time (<70ms).
- Can discharge to 100% with no performance degradation with excellent long term charge retention.
- Only one battery element vanadium is anode and cathode – unique among flow batteries.
- Easily scalable into large MW applications; provide a grid scale solution – peak shaving, regulating load frequency, driving grid efficiency.
- Suitable for micro grids for remote communities, mine sites, islands etc.
- Non-flammable enhanced safety.





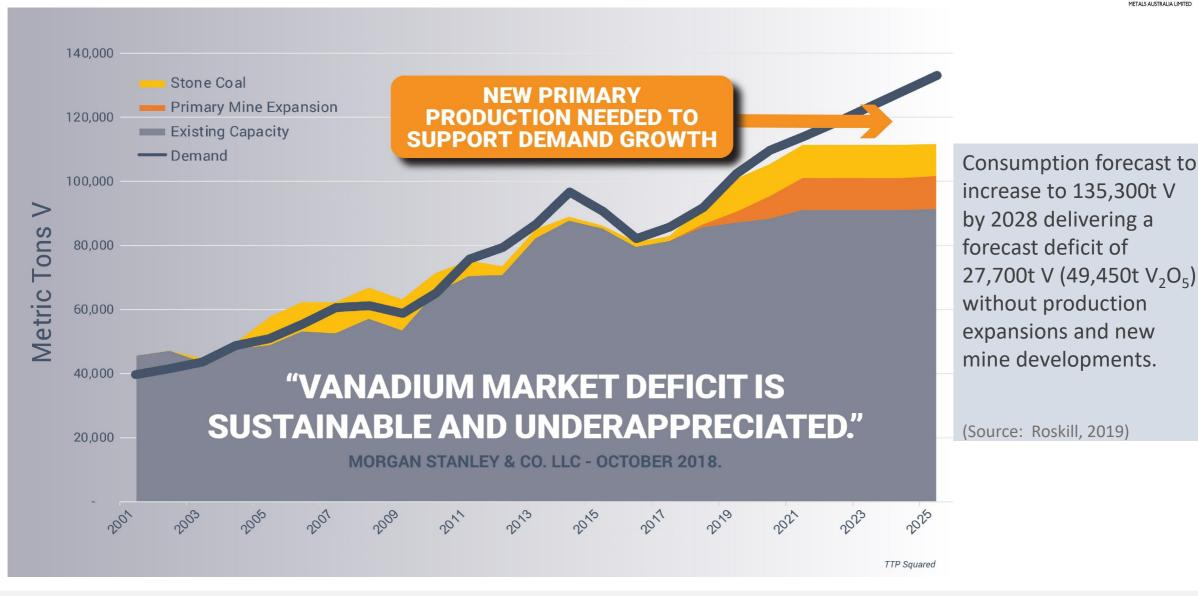
Structural Change in Vanadium Industry





Vanadium Market in Deficit

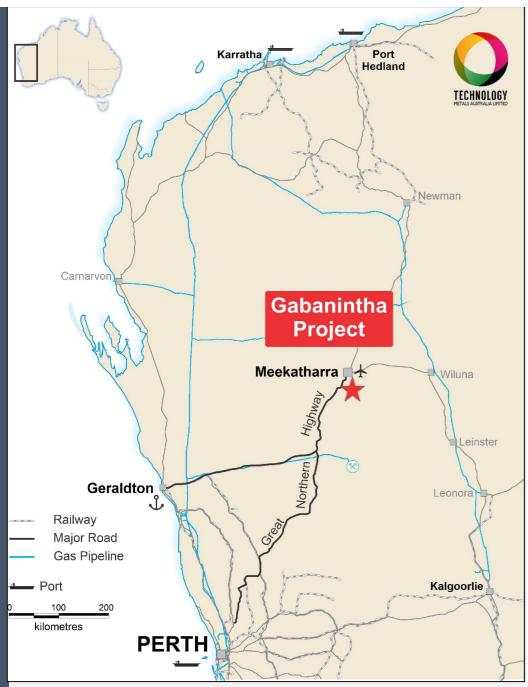




GABANINTHA Vanadium Project

CHOXER

TECHNOLOGY METALS AUSTRALIA LIMITED



Outstanding Location



- 40km south of regional centre of Meekatharra in Murchison District of Western Australia.
- Sparsely populated region with +100 year history of mining.
- Excellent infrastructure sealed National Highway from Perth passes within 30km of the project.
- Port of Geraldton 500km to the south west accessible via sealed highway.
- Gas pipeline within 160km to east or south.
- Granted tenure with Mining Lease applications in place.

Geological Setting



FAVOURABLE SETTING

- Mineralisation hosted by a layered mafic igneous unit.
- Magnetite enriched layers host high grade vanadium.
- High grade basal unit drives project economics.

SUITED TO OPEN PIT MINING

 Mineralisation outcrops along majority of strike and dips to west / south west at 55° to 60°.

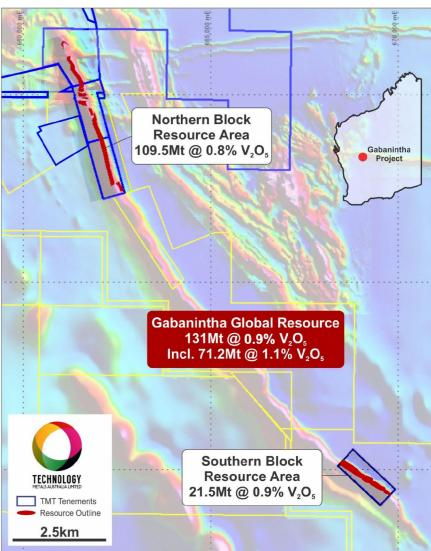
THE RIGHT ROCKS ACROSS LARGE GROUND POSITION

Outstanding consistency of grade and continuity of mineralisation in broad high grade massive magnetite zone – over 5.5km strike of the mineralised unit.

SIGNIFICANT UPSIDE

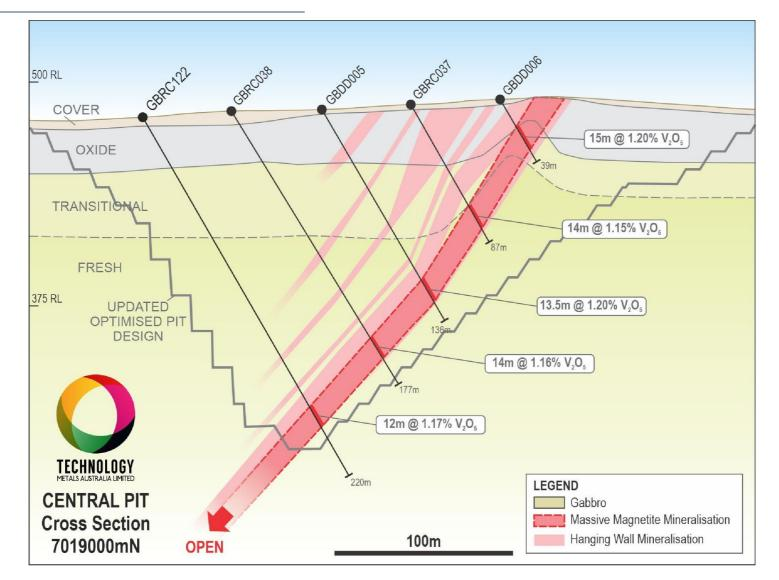
- High grade M&I resource open at depth and along strike.
- Southern Block not in DFS.

Maiden reserve^{*} of 16.7Mt at 0.96% V₂O₅ – being updated in DFS based on M&I resource of 30.0Mt at 0.9% V₂O₅ to extend life of mine.



Wide Consistent High Grade Basal Unit

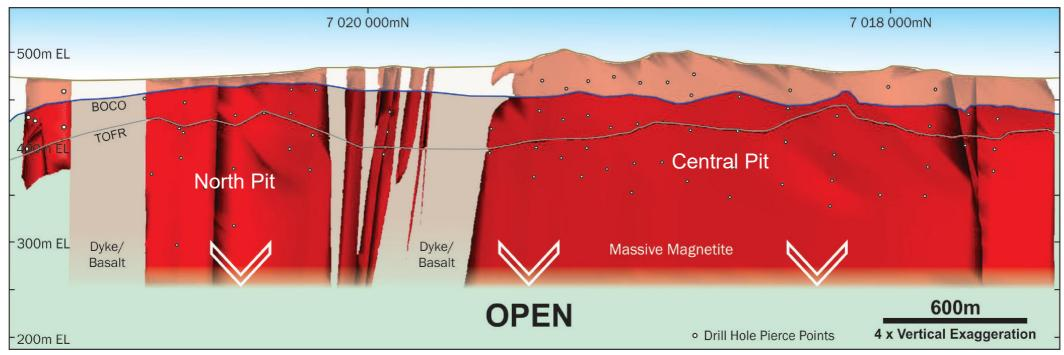




Oxidation Profile – a Key Point of Differentiation



- Very shallow oxidation profile in North Pit area reflected in negligible oxide ore in Northern Block resource.
- Early access to higher yielding transitional and fresh material positive impact on project economics.
- Higher yield equates to lower ore mined per tonne of final product.
- Southern Tenement has similar very shallow oxidation profile.



Long Section – Northern Block – Massive Magnetite Zone



ONE OF THE HIGHEST GRADE DEPOSITS IN THE WORLD

- High grade resource in consistent basal massive magnetite, within Global Resource of 131Mt at 0.9% V₂O₅.
- Measured and Indicated Resource of 30Mt at 0.9% V₂O₅ (Northern Block only includes a high grade component of 19.7Mt at 1.1% V₂O₅) a 39% increase on previous which supported a 13 year mine life.
- Northern Block Resource of 109.5Mt at 0.8% V₂O₅ with 96.5% high yielding transitional and fresh ore.

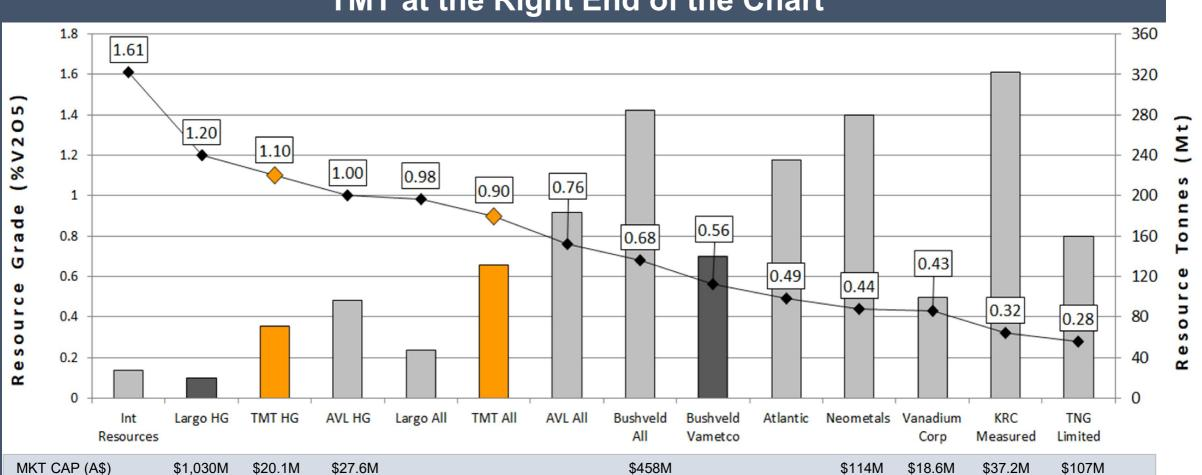
	Material Type	Classification	Tonnage (Mt)	V ₂ O ₅ %	Fe%	Al ₂ O ₃ %	SiO₂%	TiO₂%	LOI%	P%	\$ %
	Massive Magnetite	Measured (North)	1.2	1.0	44.7	6.2	10.4	11.4	0.0	0.009	0.2
MASSIVE MAGNETITE		Indicated (North)	18.5	1.1	49.1	5.2	5.8	12.9	-0.1	0.007	0.2
RESOURCE		Inferred (North)	41	1.1	47.7	5.6	7.1	12.6	0.3	0.008	0.2
		Inferred (South)	10.4	1.1	49.1	4.9	5.9	12.6	-0.4	0.004	0.3
		Total Inferred	51.5	1.1	48.0	5.5	6.9	12.6	0.1	0.007	0.2
71.2 Mt		Massive Global	71.2	1.1	48.2	5.4	6.7	12.7	0.1	0.007	0.2
	Disseminated / Banded Magnetite	Indicated (North)	10.3	0.6	28.6	13.1	25.5	7.5	3.0	0.030	0.2
$@1.1\%V_20_5$		Inferred (North)	38.5	0.5	27.1	12.7	27.4	6.9	3.3	0.027	0.2
25		Inferred (South)	11.1	0.6	30.2	11.9	23.4	7.7	2.4	0.012	0.4
		Total Inferred	49.6	0.6	27.8	12.5	26.5	7.1	3.1	0.024	0.2
		Diss / Band Global	59.9	0.6	27.9	12.6	26.4	7.2	3.1	0.025	0.2
	Combined	Measured + Indicated + Inferred	131	0.9	39.0	8.7	15.7	10.1	1.4	0.015	0.2

* Note: The Mineral Resource was estimated within constraining wireframe solids using a nominal 0.9% V2O5 lower cut-off grade for the basal massive magnetite zone and using a nominal 0.4% V2O5 lower cut-off grade for the banded and disseminated mineralisation zones. The Mineral Resource is quoted from all classified blocks within these wireframe solids above a lower cut-off grade of 0.4% V2O5. Differences may occur due to rounding

* – Refer TMT ASX announcement dated 29 March 2019 for full details of the mineral resource estimation.

Global Vanadium Projects (ex China)






TMT at the Right End of the Chart

*Market capitalisation of listed entities as at 15 July 2019.

Bushveld Minerals and Neometals hold other significant resource assets. Vametco 75% owned by Bushveld Minerals.

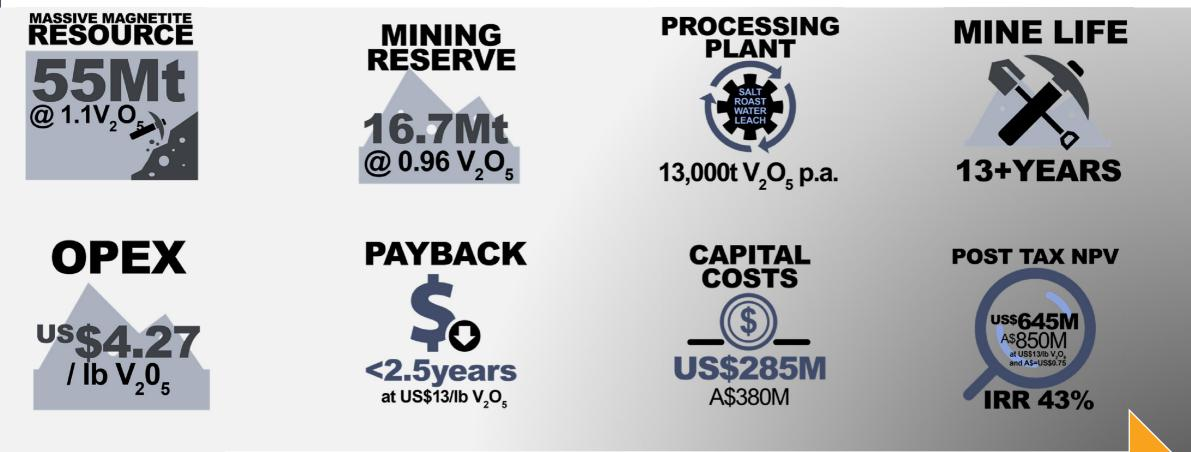
Atlantic Limited not listed. Mapochs owned by unlisted International Resources

DEVELOPMENT Pathway



June 2018 Pre-feasibility Study Outcomes^{*}



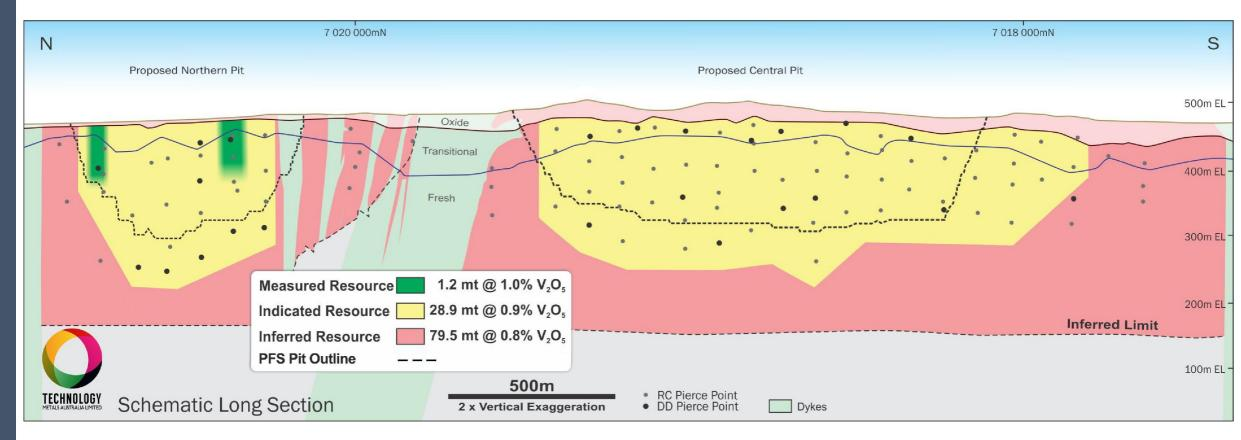


Definitive Feasibility Study progressing toward mid 2019 delivery

* Refer TMT ASX announcement dated 21 June 2018 for full details of the pre-feasibility study.

Resource Growth to Deliver Reserve Increase






Schematic Long Section – Northern Block – Massive Magnetite Horizon

Metallurgical Testwork – a Key Component of DFS^{*}





Coarse grain ore with very high weight recoveries into a magnetic concentrate



Beneficiation produces very clean, high quality magnetic concentrate



Roast / leach processing delivers very high purity final product

* - Refer TMT ASX announcements dated 8 September 2017, 22 February, 4 April 2018, 31 May 2018, 12 September 2018 and 12 December 2018 for full details of metallurgical testwork.

ASX: TMT, TMTO; FRA: TN6

Investor Presentation – Page 26

Kiln Pilot Study De-Risks Project and Confirms Scalability





PILOT SCALE TESTWORK CONFIRMS VERY HIGH RECOVERY RATES

11.5T bulk sample processed through CMB pilot plant delivered high yield to low silica magnetic concentrate.

7.5T of magnetic concentrate processed through pilot scale rotary kiln delivered average vanadium recovery of 88.6%

DFS TO INCORPORATE KILN DESIGN AND OPERATING PARAMETERS

Pilot scale salt roast / kiln testwork completed by kiln experts FLSmidth. FLSmidth providing kiln design and operating parameter inputs for DFS.



PROGRESSING DISCUSSIONS WITH POTENTIAL PARTNERS

Offtake, strategic investor and project funding discussions targeting a range of jurisdictions including China, Japan, Korea, India and Europe.

Entered in to MOU with CNMNC establishing framework for binding offtake agreement.

Additional high purity V₂0₅ product generated and sent to potential partners



On the Pathway to Production



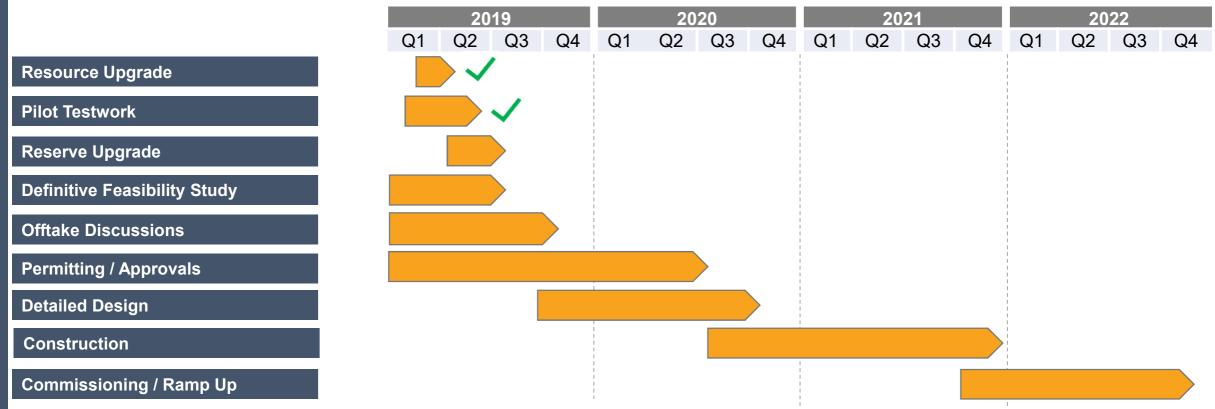
- Increase in Measured and Indicated Resource within larger Global Resource supports a material extension of mine life.
- Detailed design, engineering and modelling work completed leading to updated operating and capital cost estimates.
- Updating, peer review and verification of the Project financial model progressing.
- Process water source defined to the north of treatment plant on TMT tenure.
- Environmental studies and heritage work progressing in support of advancing mining lease grant and statutory approvals.

Delivery of high quality DFS to facilitate project financing package and project development.

Gabanintha Project Schedule



Indicative Timetable





Investment Case



- Leveraged to structural change in the vanadium industry.
- Progressing offtake discussions underpinned by delivery of high purity final product.
- Globally Significant high grade, low cost, large scale and long life vanadium development project.
- Stable well resourced mining environment with excellent infrastructure and access to services.
- Experienced Team focused on rapidly progressing the project to maximise shareholder value.



Suite 9, 330 Churchill Ave Subiaco WA 6008 AUSTRALIA

Ph: +61 8 6489 1600 Fax: +61 8 6489 1601

Ian Prentice: ian@tmtlimited.com.au

Website: www.tmtlimited.com.au

Visit us at Booth P2

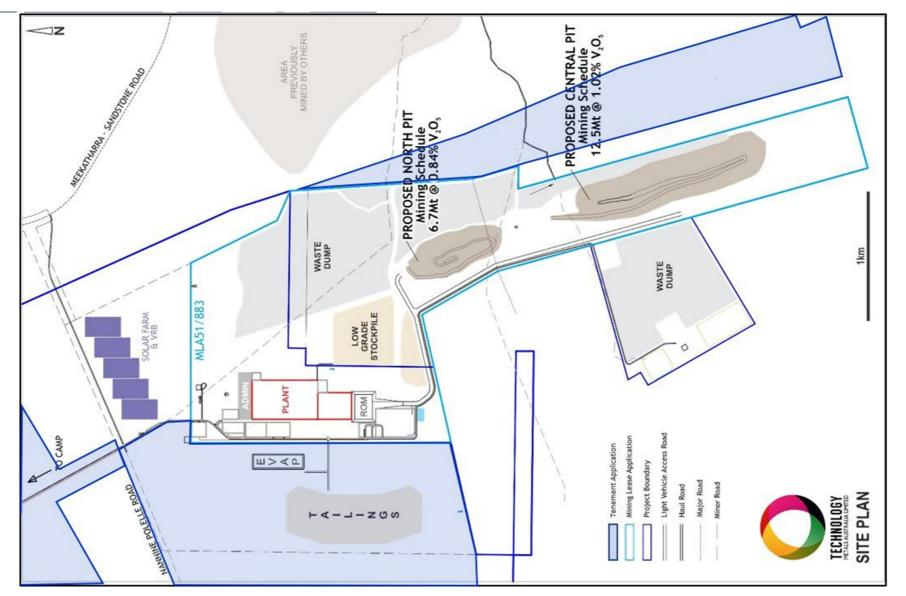
Investor Presentation – Page 31

APPENDICES

Investor Presentation – Page 32

TECHNOLOGY METALS ALISTRALIA LIMITED

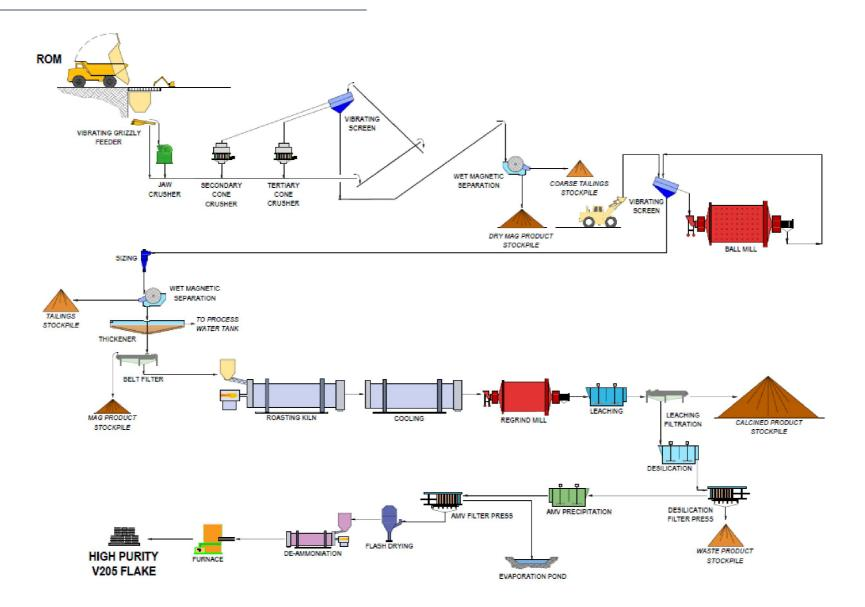
Gabanintha Site Layout





Proposed Processing Flow Sheet






Base Metal (Co-Ni-Cu) By-product Stream*

- Preliminary base metal recovery testwork delivered highly encouraging flotation concentrates with a combined base metal content of 10% 15%
- Base metal cleaner concentrates contain up to 2.31% cobalt, 4.47% nickel and 9.50% copper
- Significant scope for optimisation of base metal recovery into a concentrate product

Material specifications for base metal cleaner concentrates

Al ₂ O ₃ (%)	As (%)	CaO (%)	Co (%)	Cr (%)	Cu (%)	Fe (%)	K ₂ O (%)	MgO (%)
1.45 - 5.45	0.01 - 0.02	0.31 – <mark>1.</mark> 20	1.28 - 2.31	0.03 - 0.07	4.18 - 9.50	17.0 - 29.3	0.01-0.04	5.95 - 14.4
MnO (%)	Na (%)	Ni (%)	P (%)	S (%)	SiO ₂ (%)	TiO ₂ (%)	V ₂ O ₅ (%)	LOI1000 (%)
0.02 - 0.07	0.08 -0.10	2.50 - 4.47	0.01 - 0.02	14.60 - 34.40	11.80 - 27.47	0.35 - 1.88	0.02 - 0.07	12.52 - 21.46



Cleaner flotation test and resultant filtered base metal concentrate

Base Metal Mineral Resource Estimate – Gabanintha Vanadium Project Northern Block

Classification	Million Tonnes	Co ppm	Ni ppm	Cu ppm
Inferred	15.7	230	830	200

* Note: The Mineral Resources are estimated within the constraining wireframe solids defined using a nominal 0.9% V2O5 lower cut-off grade for the basal massive magnetite unit. The base metal Mineral Resources are reported from within higher confidence zones of the fresh rock portions of the massive magnetite unit. Differences may occur due to rounding.



Processing Facility Schematic





Gabanintha Project – Schematic Processing Plant Layout